





# List of Redundant Groups, Servers and Processes

## D2000 System Console environment - list of redundant groups, servers and processes




The part of the [D2000 System Console](#) process window, which contains a list of redundant groups, servers and processes.

The following table contains the symbols, which can be placed before the names of servers (processes [D2000 Server](#)) or processes in the list.

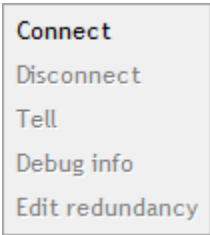
### Symbols for servers

Symbol	Meaning
	<b>D2000 System Console</b> is not connected to the server.
	<b>D2000 System Console</b> is just connecting to the server.
	<b>D2000 System Console</b> is connected to the server.
	Server is unavailable (stopped or crashed).

### Symbols for processes

Symbol	Meaning
	Stopped process.
	Running process.
	Process has been stopped incorrectly (e.g. crashed).

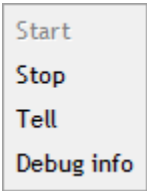
Right-mouse clicking on the name of the server opens the following popup menu:



Item	Meaning
Connect	Connect to the server.
Disconnect	Disconnect from the server.
Tell	Open the dialog box for sending Tell command.
Debug info	Open the dialog box allowing to set Debug info categories.
Edit redundancy	Modify the state and priority of the server within the redundant group.

**Warning:** Only administrator logged on [D2000 System Console](#) can use the [Tell commands](#), otherwise the option Tell is disabled.

Right-mouse clicking the name of process opens the following popup menu:



Item	Meaning
Start	Run the process.
Stop	Stop the running process.
Tell	Open the dialog box allowing to send Tell command.
Debug info	Open the dialog box allowing to set Debug info categories.

**Warning:** Only administrator logged on [D2000 System Console](#) can use the [Tell commands](#), otherwise the option Tell is disabled.



#### Related pages:

[D2000 System Console - Environment](#)