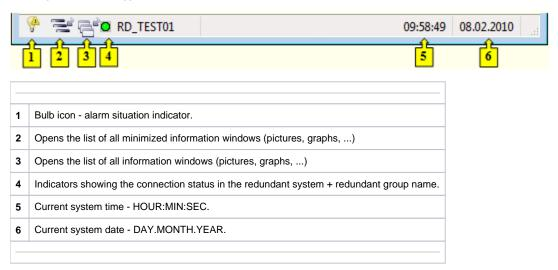
Status Bar (HI)


HI process environment - Status bar

The status bar of process D2000 HI contains the information on the current time and date placed on the right side. There are the bulb icon and three icons on the left side. In case that an alarm situation is occurred in the system - e.g. at least one object of alarm type is in alarm status - the bulb icon starts blinking to indicate the occurred situation. Clicking this icon opens the dialog box showing all defined or current alarms in the system.

Warning: the bulb icon is not displayed if user doesn't have the rights to view alarms. For more information about alarms in D2000 system, see the topic C ontrolling exceptions in logged process.

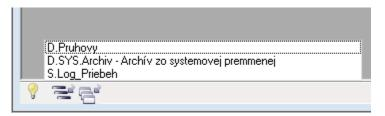


Clicking the icon opens the list of all graphic information windows (pictures, graphs and reports), opened on HI desktop. .



Choosing a graphic information window from the displayed list sets this window as active one and places it over all other opened windows.

Clicking the icon opens the list of all graphic information windows (pictures, graphs and reports) minimized on HI desktop.



Choosing a graphic information window from the displayed list restores down this window - opens it on HI desktop.

If the Ctrl and Alt keys are pressed while selecting a window in the lists, the selected window is closed. This activity is potentially dangerous, the scheme may get undefined. (D2000 V12.1N)

Indication of the connection status in redundant systems

If process D2000 HI operates in the redundant mode, the status line contains one or two indicators (according to the number of network lines), that show the status of the connection through individual lines with the active server. The status is indicated by a color and a text, that is displayed when you point the mouse cursor to the indicators. Meaning of colors used for displaying the connection status for redundant systems is shown in the following table:

Color	Status	Meaning
-------	--------	---------

O - grey	Server not connected (unknown)	Server not connected.
• - red	Line failure Error	If the line used for connection is failed.
- red	Line landle Life	Unsuccessful connection.
O / ● - dark-blue / dark-green	Connecting server	Connecting a server (data reading, BMP synchronization).
O - blue	Connected to server	Connected to server, no user logged on.
• - dark-green	User's logon	User's logon.
O - green	User logged on	User logged on.

Requirements

Minimum supported version	D2000 V12.1N
---------------------------	--------------



(i) Related pages:

HI environment